
Pediatric Orthopedic Training Program

2000-2001







Pediatric Orthopedic Training Program

2000 - 2001

Pediatric Orthopedic Training Program

Children's Hospital, San Diego and University of California, San Diego

I	Introduction	1
II	Orthopedic Training Program	7
Ш	Introduction to Full-Time Staff	11
IV	Children's Orthopedic Surgery Research Program	.15
V	Special Features	.17
VI	Publications	21
VII	Educational Programs	31

Introduction

Dear Colleagues:

The Pediatric Orthopedic Training Program at Children's Hospital, San Diego, continues to be active in patient care, teaching, and research. This biennial report provides an update on the many changes and advances that have occurred over the last two years briefly and should help you to better understand our program. We have also added a section introducing and describing the activities of each of our full-time faculty for those who are less familiar with the history and development of our program.

Mission and Goals of the Program

Our full-time staff come from a variety of training program backgrounds with each being fellowship trained in pediatric orthopedics. Each has had exposure to several types of training programs which provided clinical experience in both partially private and full-time academic settings, including institutions dedicated solely to pediatric orthopedics. As a result of this exposure we have developed a consensus philosophy regarding our mission which is to provide efficient, empathetic state-of-the-art pediatric orthopedic and scoliosis care for children, adolescents, and young adults from throughout southern California, the southwest, elsewhere in North America, Mexico and the world.

Our goal is to provide, efficient, scientifically based care that is readily accepted by both the simplest of consumers as well as Ph.D. educated, internet literate families. Each appreciates and understands scientifically based, efficient, compassionate care. We believe that we are able to achieve this goal because we work in a unique institutional circumstance (Children's Hospital, San Diego, and the University of California, San Diego) with excellent clinical facilities (Children's Hospital, San Diego) as well as an extensive research program that supports advanced treatment methods for patients with pediatric orthopedic conditions and scoliosis.

Another benefit to our program is our good fortune of being based in one of the most beautiful and climatically ideal geographic locations on the globe (San Diego, California). This allows us to maintain a stable pediatric orthopedic staff and to select the best clinicians, researchers, and trainees from throughout North America and the world. Good climate, good sunshine, good bicycling, jogging, and surfing opportunities contribute immensely to our ability to attract outstanding staff, residents, fellows, and research personnel.



The beautiful setting and sophisticated architecture of Children's Hospital - San Diego makes coming to work each day a distinct pleasure. Recently ranked as one of the nations ten best children's hospitals, our center takes great pride in it's expert yet efficient care.

Page 1

Infrastructure – Institutional Relationships

We have established an ideal, productive relationship with the University of California, San Diego (UCSD) Orthopaedic Department, chaired by Dr. Steven Garfin. The recently finalized amalgamation between UCSD, and Children's, confirms Children's Hospital-San Diego as the teaching institution for all UCSD Departments. All patient care and teaching will now be carried out on the Children's Hospital campus with research being shared between the two institutions. This new relationship results in no change for our department, since orthopedics has been functionally "amalgamated" over the last 20 years, beginning with the Wayne Akeson—David Sutherland corroboration.

Changes – New Programs

Several important new developments have occurred over the last two years, which will be expanded upon later in this document.

Biomechanics Research Laboratory - Our research program has been greatly expanded by the development of the Biomechanics Research Labratory under the direction of Dr. Peter Newton, who has been named Director of Orthopedic Research. Equipped with the latest biomechanical testing equipment, we are now able to perform advanced biomechanical research related to a variety of musculoskeletal conditions, including hip disorders, all aspects of scoliosis and spinal deformity, as well as fractures and other disorders. This laboratory work, along with extensive animal studies, has allowed Children's Hospital, San Diego to become an internationally recognized center for biomechanical analysis of pediatric musculoskeletal conditions with its strongest focus being on the development of new methods for fiberoptic guided correction of spinal deformity. Dr. Newton has close academic affiliation with the UCSD Bioengineering Research Department and has also been named a Skaggs Scholar in the Scripps Institute – Children's Hospital Program. Thus, basic and applied laboratory research continue to be an integral part of the Children's Hospital training program.

Motion Analysis Laboratory - Dr. Hank Chambers was named as Medical Director of the Motion Analysis Laboratory. Dr. David Sutherland continues as Senior Medical Consultant to the Motion Analysis Laboratory and remains active in both clinical and research aspects of motion analysis. The Motion Analysis Laboratory is expanding its focus to include sports medicine analysis as well as a significant expansion into trunk shape analysis, including frontal and sagittal plane deformity measurement for scoliosis and spinal deformity.

Binational Pediatric Orthopedic Program

The Binational Program allows Children's Hospital, San Diego fellows and staff to work with the orthopedic staff of the Hospital del Ninos in Tijuana. This provides an interesting internation experience for our fellows, as well as medical students, residents, and staff. Dr. Carlos Gutierrez-Loya of Tijuana provides wise leadership in Tijuana and collaborates with our staff and fellows in arranging surgical cases.

Hospital del Ninos, Tijuana, B.C., Mexico



Monthly orthopedic clinincs held in Tijuana greatly enrich the experience of our fellows. The happy "Travel Team" includes surgeons, interpreters, orthotists, nurse practitioners, students, and other committed volunteers.

Staff Activities



Full time orthopedic staff of Children's Hospital - San Diego and Children's Specialists Group

Each of our full-time academic staff continue to be very active in clinical care, teaching, and research on the local, national, and international levels. Later segments of this issue will clarify the activities of each. In addition to our full-time academic staff, many other physicians continue to make major contributions to our teaching program. Dr. David Sutherland remains active as the Senior Consultant to the Motion Analysis Laboratory, attends our teaching conferences, and provides advice on complex cases. He continues to travel nationally and internationally and, in fact, recently returned from a lecturing at the Pediatric Orthopedic Society of India (POSI) meeting (March 2000). Dr. Behrooz Akbarnia, Dr. Michael Casey, Dr. Lisa Miller, and Dr. James Moitoza also provide support in many of our patient care and teaching areas.

Support staff



Our great support staff always seem willing to help give a party for arriving and departing staff, fellows, and residents

We are blessed with superb support staff that allow our program to flourish. Lisa Crabb, RN, continues as coordinator of the residency and fellowship training program and also is involved in the organization of our incredibly efficient outpatient orthopedic clinics at Children's Hospital. This includes helping to design our new expanded hospital orthopedic clinic system which will occupy the entire south end of the first floor of the hospital. Joan Morgan, PT, (and hospital clinic coordinator), is also a key member of the clinic team. For those of you who know our clinic, there is nothing quite like it elsewhere. Rapid turnover, rapid x-ray performance, yet high quality care remain our trademark.

Our research program has expanded exponentially under the direction of Dr. Peter Newton and research coordinator, Michelle Marks. Also Christy Farnsworth and Tracey Gaynor are active as assistant research coordinators. We have entered the digital age, and now have a strong, high technology focused medical illustration and publication department. J.D. Bomar has proven to be a brilliant electronic media expert and serves both as an orthopedic technician, but more importantly as a multimedia expert. This greatly expands our teaching and publication efforts. If you need a book chapter finalized by tomorrow, J.D., along with our efficient administrative team will have a clean manuscript, filled with great digital illustrations, burned on to a C.D. and in the Fed Ex outbox by noon. The 21st centry is remarkable!

The training program administrative coordinator, Maria Miller, provides the backbone for organizing all training program activities, including both day-to-day issues, as well as arranging for call schedules, rotation schedules, fellow interviews, etc.



The development of our digital based multimedia division, founded and directed by J.D. Bomar, has revolutionized our efficiency in developing presentations, publications, videos, and patient education materials. The fellows and residents have ready access to this department, allowing them to quickly and efficiently develop educational presentations and well-illustrated publications.

Institutional support

Children's Hospital-San Diego was recently voted (Child Magazine) as one of the top ten children's hospitals in the U.S.A. with special credit given to the strength of the orthopedic department. The focus of excellence in pediatric orthopedics at Children's Hospital, San Diego, depends not only on its association with a great university orthopedic training program (UCSD) but also on strong support from Children's Hospital administration. Blair Sadler, President and Chief Executive Officer, as well as his many support staff, including Meg Norton, Paul Van Dolah, Rhonda Sparr-Perkins, and Jane Weisenberg, provide administrative leadership for orthopedics. Insightful and progressive support for both clinical care and research by the hospital has been instrumental in our success. Also, the Children's Hospital facility is a unique and beautiful hospital, which allows us to provide efficient, high-quality care for our many patients.



Summary

The Children's Hospital, San Diego – University of California, San Diego, Pediatric Orthopedic Training Program continues to be internationally recognized for the quality of its research, teaching, and patient care in pediatric orthopedics and scoliosis. We hope that the enclosed material will help you to better understand our program.

Dennis R. Wenger, M.D., Director Pediatric Orthopedic Training Program Children's Hospital, San Diego Clinical Professor of Orthopedic Surgery University of California, San Diego



Scott J. Mubarak, M.D., Director Pediatric Orthopedic Clinical Program Children's Hospital, San Diego Clinical Professor of Orthopedic Surgery University of California, San Diego



Graduation Time!

Orthopedic Training Program

Resident Training Program

Our residency training program includes residents rotating from the UCSD Program, the San Diego Naval Regional Medical Center Training Program, and the Wilford Hall Air Force Training Program (San Antonio). The Wilford Hall rotation began in 1999 and has provided outstanding orthopedic residents who are keen to experience the type of clinical teaching and research opportunities that Children's Hospital, San Diego, can provide. This new program has added to our overall productivity. In addition, an orthopedic research resident from UCSD (PGY-2) regularly rotates to Children's Hospital for a full year of research in our Motion Analysis and Biomechanics facilities. The continued growth in our Emergency Department visits and our elective pediatric orthopedic activities, provides a tremendous volume of pediatric orthopedic conditions that supports our training program, both for orthopedic residents and fellows. We believe that our residents are exposed to the ideal balance of cases with a special focus on the types of problems that they would manage in a general orthopedic practice.



The Emergency Department at Children's Hospital - San Diego provides the stage for our outstanding pediatric orthopedic trauma team to perform. Using conscious sedation and Flouroscan™ imaging, children's fractures are reduced expertly and effeciently.

Resident Training Program (cont'd)



Resident eduaction occurs in all areas of the hospital including the orthopedic inpatient area (entire floor dedicated to the orthopedic service), the operating room, and orthopedic outpatient clinic (above).



The Children's Hospital orthopedic technicians provide a critical role in allowing us to see 34,000 outpatients annually.



Our hospital outpatient clinic and office clinic experience more then 34,000 annual visits. Busy team members include surgeons, nurse practitioners, nurses, physical therapists, orthopedic fellows, and residents as well as medical students and orthopedic technicians.



Instruction in physical examination continues to be important in the pediatric orthopedic curriculum pediatric orthopedics is said by some to be the last truly "general orthopedic" rotation (requires musculoskeletal assessment of the entire body).



Resident training includes extensive instruction in casting techniques, both for fracture care as well as for post-operative cast immobilization.

Fellowship in Pediatric Orthopedics and Scoliosis

The Pediatric Orthopedic and Scoliosis Fellowship Program continues to train outstanding candidates from throughout North America.

Fellows who have completed their training program over the last two years have accepted the following positions:



Dr. Elliot Dr. Meyers Dr. Hahn Dr. Lalonde

Dr. Michael J. Elliott – (Graduate of Bethesda Naval Hospital Orthopedic Program) – Full-time pediatric orthopedic staff – Norfolk Naval Hospital Training Program, Norfolk, Virginia.

Dr. Gregory V. Hahn – (Graduate of University of Pennsylvania Orthopedic Program, Philadelphia) – Pediatric Orthopedic Group, St. Petersburg, Florida.

Dr. Francois D. Lalonde – (Graduate of University of Ottawa Orthopedic Program, Ottawa, Ontario, Canada) – Full-time pediatric orthopedic staff, Children's Hospital, Ottawa/University of Ottawa training program.

Dr. Laura L. Meyers – (Graduate of Vanderbilt University Orthopedic Program, Nashville) – Pediatric Orthopedic Group, St. Louis, Missouri.

1999 - 2000:

1999-2000 Fellows

Dr. Afshin Aminian – (Graduate of Northwestern University Orthopedic Training Program) Pediatric Orthopedic Group, Morristown (New Jersey)

Dr. David Scher – (Graduate of Hospital for Joint Diseases Training Program) – Full-time pediatric orthopedic staff – New York University - Hospital for Joint Diseases Combined Orthopedic Training Program (New York City)

Dr. Ernest Sink – (Graduate of University of Texas, Southwestern Orthopedic Training Program) – Fulltime pediatric orthopedic staff Children's Hospital, Denver/University of Colorado, Orthopedic Training Program (Denver)



Dr. Sink Dr. Scher Dr. Aminian

Current Fellows (2000-2001)



Dr. Early

Dr. Yassir

Dr Wilson

Dr. Sean Early – Graduate of Georgetown University Medical School and University of Southern California, Orthopedic Training Program (Los Angeles)

Dr. Wally Yassir – Graduate of State University of New York, Downstate Medical School and Tuffs University Orthopedic Training Program (Boston)

Dr. Phillip Wilson – Graduate of University of Texas, Southwestern Medical School, and University of Texas, Southwestern Orthopedic Training Program (Dallas)

We have hosted multiple international fellows over the last several years, most recently Dr. Eduardo Segal (Argentina) and Dr. Alessandro Melanda (Brazil). Many international visitors electively visit and enrich our program, sharing orthopedic and cultural experiences.

Introduction to Full Time Staff

Dr. Wenger remains active as Director of the Orthopedic Training Program and also as a very busy clinician and surgeon, directing the Hip Disorder Service at Children's Hospital. His major research interests include spine and hip disorders in children. Over the last two years he has continued his national and international lecture schedule, including conferences in Argentina, Germany, Austria, England, India, Canada, and Mexico. The lecture trip to Bombay (Mumbai), India for the POSI (Pediatric Orthopedic Society of India) meeting, where both he and Dr. Sutherland were on the faculty, was the highlight of the 2000 academic year.

Dennis R. Wenger, M.D.

- Education:
 - -Ohio University, Summa cum laude
 - -University of Cincinnati College of Medicine
 - -Surgical Internship: Denver General Hospital
 - -Orthopedic Residency:

University of Iowa Hospital

-Pediatric Orthopedic Fellowship:

The Hospital for Sick Children, Toronto



- Clinical Professor, Department of Orthopedics, University of California, San Diego
- *Specialties:* Scoliosis Hip disorders Cerebral Palsy Spina Bifida Foot disorders in childrens Fractures

Scott J. Mubarak, M.D.

- Education:
 - -Ripon College, Wisconsin
 - -University of Wisconsin Medical School
 - -Internship:

Mercy Hospital, San Diego

-Orthopedic Residency:


University of California at San Diego Medical Center

-Pediatric Orthopedic Fellowship: The Hospital for Sick Children, Toronto

- Director, Orthopedic Clinical Training Program, Children's Hospital, San Diego
- Clinical Professor, Department of Orthopedics, University of California, San Diego
- Specialties: Hip dislocation Scoliosis Fractures Clubfeet

 Joint infections Muscular dystrophy

 Compartment syndromes





Henry G. Chambers, M.D.

• Education:

- **-**University of Colorado, Summa cum laude
- -Tulane University School of Medicine
- -Orthopedic Residency: Brooke Army Medical Center
- -Pediatric Orthopedic Fellowship:
 Children's Hospital/University of California, San Diego
- Chairman Orthopedics Medical Staff Orthopedic Department, Children's Hospital, San Diego
- Associate Clinical Professor, Department of Orthopedics, University of California, San Diego
- Medical Director, Motion Analysis Labratory
- Specialties: Sports Medicine Trauma Cerebral Palsy Gait analysis Fractures



Dr. Chambers serves as Director of the Motion Analysis Laboratory at Children's Hospital as well as Director of our Sports Medicine Program. He is extensively involved in research and teaching, particularly related to cerebral palsy and the use of botulinum injections for childhood neurologic conditions. He was recently, elected treasurer of the AACPDM, named chair of the POSNA Motion Analysis Committee, and was named to the NIH Study Group on Hypertonic Conditions in Childhood.

Dr. Newton serves as Director of the Scoliosis Service and of our Research Division. He has state-of-the-art Biomechanics organized a Laboratory and also does extensive biological implant studies in the UCSD facilities. In addition, he was recently named a Skagg's Scholar as part of the Scripps Clinic – Children's Hospital combined research effort. Dr. Newton's research work on fiber-optic guided correction of scoliosis has led to many breakthroughs including anterior thoracic instrumentation via a thorascopic approach. As a result, Children's Hospital-San Diego is one of the world's leading centers for advanced methods of scoliosis correction in childhood, adolescence, and early adulthood.

Peter O. Newton, M.D.

• Education:

- -University of California, San Diego, Bioengineering
- -University of Texas, Soutwestern Medical School
- -Surgical Internship and Orthopedic Residency: University of California, San Diego
- -Pediatric Orthopedic Fellowship: Texas Scottish Rite Hospital for Children, Dallas
- Staff Pediatric Orthopedic Surgeon, Children's Hospital, San Diego
- Assistant Clinical Professor, Department of Orthopedics, University of California, San Diego
- Specialties:

Scoliosis • Lower extremity problems
Limb length inequality • Fractures

C. Douglas Wallace, M.D.

• Education:

- -University of California, San Diego
- -University of Michigan Medical School
- -General Surgery Internship, University of California, San Diego
- -Orthopedic Residency:
 - University of California, San Diego
- -Pediatric Orthopedic Fellowship:

Children's Hospital/University of California, San Diego

- Staff Pediatric Orthopedic Surgeon, Children's Hospital, San Diego
- **Specialties:** Hand disorders Fractures Cerebral palsy Clubfeet Spina bifida Hip disorders



Dr. Wallace serves as Director of the Hand and Upper Extremity Service at Children's Hospital, as well as recently being appionted Director of the Orthopedic Trauma Program at Children's Hospital. The latter is an important key to our hospital's function, given that our Level I Trauma Center for Children is one of the largest in North America. Dr. Wallace is an excellent teacher and mentor and is actively involved in research related to upper extremity structure and function.

Nurse Practicioners



Mary Lou Scott, PNP



Phillip Stearns, PNP

Our recently developed nurse practicioner program has greatly added to our clinical capacity and expertise in the outpatient clinics at Children's Hospital.

Children's Orthopedic Surgery Research Program

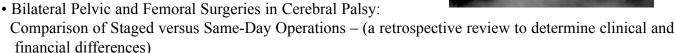
The Orthopedic Surgery Department of Children's Hospital is currently pursuing research endeavors through four main centers, each with a specific focus. Led by the Chief of Orthopedic Research, Dr. Peter Newton, these centers have experienced considerable growth and show great potential for further expansion.

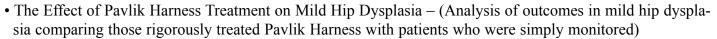
Center for Orthopedic Outcomes:

Childhood hip disorders, neuromuscular disorders, orthopedic trauma and sports medicine are a few of the interests for which retrospective and prospective outcome studies are currently underway. Each of the attendings in the Orthopedic Surgery department at Children's Hospital pursue outcomes research in their respective specialty areas. Treatment methods and clinical procedures are critically reviewed, answering questions regarding efficacy and success. Examples of current research include:

- Epidemiology and Treatment Outcomes of Pediatric Fractures

 To further understand the causes of pediatric fractures and
 - To further understand the causes of pediatric fractures and improve treatment.

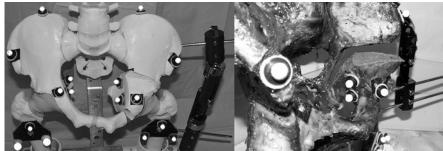






Orthopedic Biomechanics Research Center (OBRC):

The focus of the OBRC is to complement and advance clinical decision making and understanding of orthopedic problems by using sophisticated analytical techniques incorporated from many different disciplines. The research spans orthopedic sub-specialties that include trauma, spinal deformity, congenital



problems of the hip, and sports medicine. A material testing machine is utilized to apply loads to orthopedic implants and tissues. The OBRC collaborates with UCSD, SDSU and orthopedic industry companies. Pediatric orthopedic surgeons and biomechanical engineers function to design and complete all phases of each study. Examples of current research projects include:

- Fixation of Complex Femoral Fractures Using Different Materials and Insertion Sites (to determine optimal material and surgical technique for fixation of both transverse and comminuted femur fractures)
- Biomechanical Differences Between Several Pelvic Osteotomies: Analysis of Motion and Stability (to critically evaluate current pelvic osteotomy surgeries)

Center for Spinal Deformities:

This center pulls from clinical, biomechanical, and animal research to further investigate the understanding of scoliosis and augment the diagnosis and correction of spinal deformities. Through animal and cadaveric studies, questions regarding instrumentation, stability, and growth modulation are answered. Clinical studies focus on etiology, non-operative treatment methods, and surgical method outcomes, emphasizing minimally invasive approaches. Examples of current research projects include:

- Biomechanical Evaluation of Anterior Spinal Instrumentation (to determine which combination of vertebral rods and inner body cages provides the greatest stability during physiologic testing)
- Use of an Asymmetrical Anterior Body Tether for Spinal Growth Modulation in an Immature Bovine Model (to characterize the effects of vertebral body wedging and disc compression on growth and biomechanics)
- Surgical Correction of Scoliosis (a prospective clinical study analyzing the outcomes of scoliosis surgery performed anterior open, posterior open, or anterior thoracoscopic)



Motion Analysis Laboratory:

This center functions in both clinical and research arenas. The Laboratory staff includes pediatric orthopedic surgeons led by Dr. Henry Chambers, biomechanical engineers, research physical therapists, kinesiologists, and administrative support. The aim of the lab is to restore, sustain and enhance the health and developmental potential of children through clinical and research studies. State of the art computer technology is used to obtain a detailed report of the functional mobility of a clinical patient, which assists in surgical or rehabilitation decision making. The addition of a 240 Hz 8-camera motion measurement system facilitates research in sports and biomechanical motion analyses. Examples of current research include:

• The Effect of Dilution on the Efficacy of Botulinum Toxin A in Ambulatory Spastic Cerebral Palsy Population- (to determine whether increasing the dilution provides improvement in symptomology and functionality)

Logic Controlled Electromechanical Free Knee Orthosis
 Combined with Isocentric Reciprocal Gait Orthosis –
 Subcontractual agreement with Mayo Clinic, Rochester,
 (to develop foot switch hardware to incorporate in a free-knee orthosis. The lab is used to test the function of the orthosis under conditions of both standard lock-knee and free-knee-unlocked orthoses)







Our program often receives recognition in the lay press, as well as in hospital, university, and trade publications.



Children's Hospital - San Diego was listed in the Feb. 2001 issue of Child Magazine as one of the ten best Children's Hospitals in the country. The Orthopedic Department's excellence was listed as one of the important programs at Children's Hospital.

, quarterly publication for UCSD Chancellor's Associates, Board of Overseers, alumni and friends ancellor's Report

Message from the Chancellor



Chancellor Robert C. Dynes



UCSD Chancellor's Report / Winter 2001

Regents approve efforts to unite UCSD Pediatrics and Children's Hospital

Plans to consolidate children's health services in San Diego to create a world-class center for pediatric care, research and teaching have now entered the final phase of discussion between physicians and administrators from UCSD and Children's Hospital and Health Center. In November, the University of California Board of Regents endorsed a draft affiliation agreement to integrate children's health services in a program based at Children's Hospital.

The goal of this alliance is to create the shortest bridge possible between medical research discoveries

and the child's bedside, helping to ensure that San Diego's children get the best care available. The model being developed integrates programs, including research and teaching activities, with relocation of most of UCSD Medical Center's pediatric inpatient care programs to Children's Hospital and Health Center. UCSD Medical Center will continue to operate its neonatal intensive care unit and newborn nursery; and also will continue to care for pediatric burn patients in its Regional Burn Center. In addition, outpatient primary care services will remain in Hillcrest to facilitate access.



This Issue:


- Thoracoscopic Approach for the Treatment of Idiopathic Scoliosis Peter O. Newton, MD
- 5 Progressive Kyphoscoliosis in Thoracolumbar Spina Bifida Marck R. Van Liefland, MD, Paul J.I.M. Wuisman, MD
- 8 Update on Spinal Applications for Recombinant Bone Morphogenetic Protein-2 Harvinder S. Sandhu, MD et al.
- 11 Symptomatic Flatback after Scoliosis Fusion to the Lower Lumbar Spine Frank J. Schwab, MD, Jean-Pierre C. Farcy, MD
- 14 Unilateral C1/C2 Osteoarthritis Dieter Grob, MD

Thoracoscopic Approach for the Treatment of Idiopathic Scoliosis

Peter O. Newton, MD San Diego, CA, USA

Research and Teaching: Our Investment in the Future





Training Tomorrow's Leaders Children's Fellowship Programs

Children's is — at its very heart — a teaching hospital. Training new physicians is a part of our mission and is a responsibility we



take very seriously. Fellowships allow a doctor already trained in pediatrics to concentrate specifically on one particular area of pediatric care. By becoming a

national leader in the area of physician training, we can attract and retain the best and the brightest — bringing physicians to

Children's who will advance our clinical care and research unioren s wno win advance our cinicai care and research capabilities. For those who understand and appreciate the capadilities. For those who understand and appreciate the power of this educational tool, there are opportunities to power or this educational tool, there are opportunities to support and sponsor the following fellowships at Children's: Allergy • Craniofacial/Plastic Surgery • Dermatology

- Auergy Graniojaciau Prastic Surgery Dermatotogy
 Emergency Department Endocrinology Gastroenterolog
- Oenerics • injectious diseases • intensive care • Neonate
 Neurosurgery • Orthopedics • Otolaryngology • Patholog
- reurosurgery
 Psychiatry
 Urology



of-the-art diagnostic computers. Revolutionary spinal fusion surgery. Innovative drug therapies. The many research programs in orthopedics are astounding, but no more wondrous than the elation on a child's face when she realizes she may never need a wheelchair again.



In pediatric healthcare, staying on the cutting edge of technology is more than a matter of convenience. It is a matter of saving the lives of children.

This is really what research and teaching are all about — and why they are the current focus of the Children's Inspiration Campaign.

disease, we are saving lives. And as we help to train the next As we seek out new ways generation of pediatric physicians, we ensure a legacy of

Sutherland, continued from page 1

Laboratories for children and adults. He has also authored two textbooks: "The Development of Mature Walking," and "Gait Disorders in Childhood and Adolescence," as well as numerous articles in orthopedic and other journals. He also has developed four original surgeries (including one that bears his name - the Sutherland Double Innominate Osteotomy). "Those who know David Sutherland don't usually think of his accomplishments," says Dr. Henry Chambers, Children's director of Onthopedics. "They are struck more by his humanity, modesty and compassion. They



see a role model, mentor and humanitarian

For more information on Dr. Sutherland's Lifetime Achievement Celebration, call 576-5804.



Chainnan, Department of Onthopaedic Sungery Carolinas Medical Center

BOARD MEMBERS

Christopher D. Harner, MD

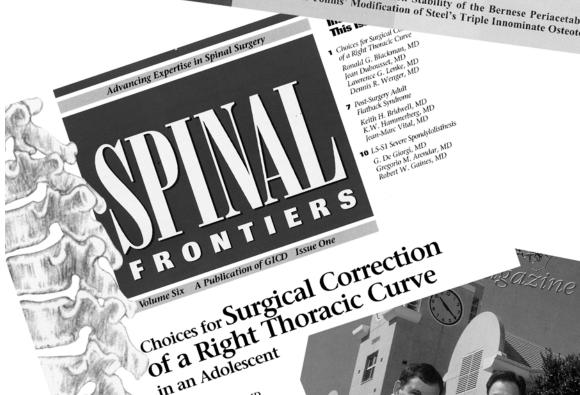
OCTOBER 11, 2000

Walid K. Yassir, MD Children's Hospital and Health Center 3030 Children's Way Suite 410 San Diego, CA 92123

Dear Dr. Yassir:

The review panel of the National Orthopaedic Surgery Fellows Foundation (NOSFF) has completed review of your research grant application and we are pleased to inform you that you have been selected as one of eight to receive awards this year. We wish to commend you on the preparation of

A Comparison of the Fixation Stability of the Bernese Periacetabular Osteotomy of A Comparison of the Fixation Stability of the Dernese Fernacetabliar Ganz with Tonnis' Modification of Steel's Triple Innominate Osteotomy



in an Adolescent Introduction Dennis R. Wenger, MD Dennis R. CA San Diego, CA



Chambers

Stefko R, Dodgin D, Wenger DR and Chambers, HG: Distal Tibial and Fibular Osteotomies in Patients with Cerebral Palsy Journal of Pediatric Orthopedics 18(1):81-87, 1998

Chambers HG, Lauer AL, Kaufman K, Cardelia JM, and Sutherland DH: Prediction of Outcome after Rectus Femoris Surgery in Cerebral Palsy: The Role of Cocontraction of the Rectus Femoris and Vastus Lateralis. Journal of Pediatric Orthopedics 18(6): 703-712, 1998.

Kim CW, Shea K, and Chambers, HG: Heel Pain in Children: Diagnosis and Treatment. Journal of the American Podiatric Medical Association. 89(2): 1-8, 1999

Butler C, Chambers HG, Goldstein M, Harris S, Leach J, Campbell S, Adams R, and Darrah J: Evaluating Research in Developmental Disabilities: A Conceptual Framework for Reviewing Treatment Outcomes. Developmental Medicine and Child Neurology. 41: 55-60, 1999.

Cooper, RA, Quatrano, LA, Axelson, PW, Harlan, W, Stineman, M, Franklin, B, Krause, JS, Bach, J, Chambers, HG, Chao, EYS, Alexander, M, and Painter, P: Physical Activity and Health Among People With Disabilities. J of Rehabilitation Research and Development 36: 1-15, April 1999

Shoemaker S, Comstock, C, Wenger D, Mubarak S, and Chambers HG: Intramedullary Kirschner Wire Fixation of Open or Unstable Forearm Fractures in Children. Journal of Pediatric Orthopedics 19: 329-337, May/June 1999

Chambers, HG: Research in Cerebral Palsy. Exceptional Parent. 29:50-51, July 1999

Bobroff ED, Chambers HG, Sartoris, DJ, Wyatt, MP, and Sutherland DH: Femoral Anteversion and Neck-Shaft Angle in Children with Cerebral Palsy. Clinical Orthopedics and Related Research. 364:194-204, July 1999

Sutherland DH, Kaufman KR, Wyatt MP, Chambers HG and Mubarak SJ: Double-blind study of Botulinum A Toxin Injections into the Gastrocnemius Muscle in Patients with Cerebral Palsy. Gait and Posture. 10: 1-9, Sept 1999 (1998 GCMAS Best Paper Award)

Chambers, HG, Weinstein, CH, Mubarak, S, Wenger, D, and Silva, P: The Effect of Valproic Acid on Blood Loss in Cerebral Palsy. Journal of Pediatric Orthopedics 19:792-795, November-December 1999

Koman, LA, Mooney, JF, Smith, BP, Walker, F, Leon, JM and BOTOX Study Group (Chambers, HG): Botulinum Toxin Type A Neuromuscular Blockade in the Treatment of Lower Extremity Spasticity in Cerebral Palsy: A Randomized, Double-Blind, Placebo-Controlled Trial. Journal of Pediatric Orthopedics 10: 108-115, January/February 2000

Kim HT, Chambers HG, Mubarak SJ, and Wenger DR: Congenital Coxa Vara: Computed Tomographic Analysis of Femoral Retroversion and the Triangular Metaphyseal Fragment. Journal of Pediatric Orthopedics. 20:551-556, September/October 2000 Chambers HG, Leach, J: The use of Botulinum Toxin in Children with Near-drowning Syndrome Dev Medicine and Child Neurology. 40: 29, 1998.

Elliott, MJ, Wallace, CD, Mubarak, SJ, and Chambers, HG: Wrist Fusion in Cerebral Palsy: management of the severely involved upper extremity. Dev Medicine and Child Neurology. 41:5, 1999



"Happy days are here again".

Fieser L, Quigley E, Wyatt M, Sutherland D and Chambers HG: Comparison of hip joint centers determined from surface anatomy and CT scans. Gait and Posture. 11: 119-120, April 2000.

Michelle Marks, E Quigley, M Wyatt, and H Chambers: Walking Velocity and Functional Ambulation Level as Predictors of Rectus Femoris Transfer Outcomes. Gait and Posture. 11, April 2000

Stefco RM, de Swart RJ, Dodgin DA, Wyatt MP, Kaufman KR, Sutherland DH, Chambers HG: Kinematic and kenetic analysis of distal derotational osteotomy of the leg in children with cerebral palsy. JPO 18: 81-7, 1998.

Mubarak

Farnsworth, CL, Silva, PD, Mubarak, SJ: Etiology of Supracondylar Humerus Fractures. JPO, 18: 38-42, 1998

Mubarak, SJ, Lavernia, C, Silva, PD: Ice Cream Truck-Related Injuries to Children. JPO, 18:46-48, 1998.

Loren, GJ, Karpinski, NC, Mubarak, SJ: Clinical Implications of Clubfoot Histopathology. JPO, 18: 765-769, 1998.

Rathjen, KE, Mubarak, SJ: Calcaneal-Cuboid-Cuneiform Osteotomy for the Correction of Valgus Foot Deformities in Children. JPO, 18: 775-782, 1998.

Sutherland, DH, Kaufman, K, Wyatt, MR, Chambers, HG, Mubarak, SJ: Double-Blind Study of Botulinum A Toxin Injections into the Gastrocnemius Muscle in Patients with Cerebral Palsy. Gait and Posture, 10: 1-9, 1999.

Sanchez, AA, Rathjen, KE, Mubarak, SJ: Subtalar Staple Arthroereisis for Planovalgus Foot Deformity in Children with Neuromuscular Disease. JPO, 19:34-38, 1999.

Chambers, HG, Weinstein, CH, Mubarak, SJ, Wenger, DR, Silva, P: The Effect of Valproic Acid on Blood Loss in Cerebral Palsy. JPO: 19:792-795, 1999.

McNerney, NP, Mubarak, SJ, Wenger, DR: One Stage Correction of the Dysplastic Hip in Cerebral Palsy with the San Diego Acetabuloplasty: Results and Complications in 104 Hips. JPO, 20: 93-103, 2000.

Kim, HT, Chambers, HG, Mubarak, SJ, Wenger, DR: Congenital Coxa Vara: Computerized Tomographic Analysis of Femoral Retroversion and the Triangular Metaphyseal Fragment. JPO, 20:551-6, 2000.

Mubarak, SJ, Loren, G, Karpinski, N: Clinical Implications of Clubfoot Histopathology. Ortho. Trans. 22:1141-1142, 1998.

Sanchez, AA, Rathjen, K, Mubarak, SJ: Subtalar Staple Arthrodesis in Children with Neuromuscular Diseases. Ortho. Trans. 22:1308, 1998.

Elliott, MJ, Wallace, CD, Mubarak, SJ, Chambers, HG: Wrist Fusion in Cerebral Palsy: Management of the Severely Involved Upper Extremity. Developmental Medicine & Child Neurology, Suppl. 80, August, 1999, Vol. 41.

Shoemaker S, Comstock, C, Wenger D, Mubarak S, and Chambers HG: Intramedullary Kirschner Wire Fixation of Open or Unstable Forearm Fractures in Children. Journal of Pediatric Orthopedics 19: 329-337, May/June 1999

Hargens AR, Mubarak SJ. Current Concepts in the Pathology, Evaluation, and Diagnosis of Compartment Syndrome. Hand Clin.: 14 371-83 Aug 1998

Newton

Newton, P.O., Cardelia, J.M., Farsworth, C.L., Baker, K.J., Bronson, D.G.: A Biomechanical Comparison of Open and Thoracoscopic Anterior Spinal Release in a Goat Model. Spine, 23:530-536, 1998.

Copley, L.A.B., Richards, B.S., Safavi, F.Z., Newton, P.O.: Hemodilution and the Relative Efficacy and Cost of Autologous Blood Replacement Techniques in Adolescent Spinal Fusion Surgery. Spine, 24:219-22, 1999

Newton, P.O., Shea, K.G., Granlund, K.F.: Defining the Pediatric Spinal Thoracoscopy Learning Curve: Sixty-five Consecutive Cases. Spine, 25:1028-1035, 2000.

Weinstein, C.H., Fujimoto, J.L., Wishner, R.E., Newton, P.O.: A Technique for Intubation and Anesthesia of Six Week Old New Zealand White Rabbits. Contemporary Topics in Laboratory Animal Science, 39:18-21, 2000.

Newton PO, Ballock RT, Bradley JS. Oral Antibiotic Therapy of Bacterial Arthritis. Pediatr Infect Dis J. 18: 1102-3 Dec 1999.

Copely LA, Richards BS, Safavi FZ, Newton PO. Hemodilution as a Method to Reduce Transfusion Requirements in Adolescent Spine Fusion Surgery. Spine, 24: 219-22 Feb. 1999.

Sutherland

Stefko RM, de Swart RJ, Dodgin DA, Wyatt MP, Kaufman KR, Sutherland DH, Chambers HG. Kinematic and kinetic analysis of distal derotational osteotomy of the leg in children with cerebral palsy. J Pediatr Orthop 18(1):Jan-Feb 81-87, 1998.

Bobroff, Eugene D, Chambers, Henry G, Sartoris, David J, Wyatt, Marilynn P, Sutherland, David H. Femoral anteversion and neck-shaft angle in children with cerebral palsy. Clin Orthop Rel Res 364:194-204, 1999.

Irby Steven E, Kaufman Kenton R, Mathewson James W, Sutherland David H. Automatic control design for a dynamic knee-brace system. IEEE Trans Rehab Eng 7:2 135-139, 1999.

Irby SE, Kaufman KR, Wirta RW, Sutherland DH. Optimization and application of a wrap-spring clutch to a dynamic knee-ankle-foot orthosis. IEEE Trans Rehab Eng 7(2):June 130-134, 1999.

Sutherland DH, Kaufman KR, Yatt MP, Chambers HC, Mubarak SJ. Double-Blind study of Botulinum A Toxin Injections into the Gastrocnemius muscle in patients with cerebral palsy. Gait and Posture 10:Sept 1-9, 1999 (GCMA Best Paper Award)

Wallace

Sharieff GQ, Kanegaye J, Wallace CD, McCaslin RI, Harley JR. Can Portable Bedside Flouroscopy Replace Standard, Postreduction Radiographs in the Management of Pediatric Fractures? Pediatr Emerg Care 15(4): 249-51 Aug. 1999

Wenger

Comstock, Christopher, Leach, Judy, Wenger, Dennis R. Scoliosis in Total-Body Involvement Cerebral Palsy. Analysis of Surgical Treatment and Patient and Caregiver Satisfaction. Spine 1998;231412-1425.

Wenger, Dennis R; Kim, H.T. Frick, Steven L.. Advanced Imaging Methods for Assessment of Hip Dysplasia. Journal of Musculoskeletal Research (Asian) 3:19-32, 1999

Wenger, Dennis R.; Hahn Gregory V. Avascular Necrosis in Slipped Capital Femoral Epiphysis – Analysis and Treatment Concepts. Mapfre Medicina (Madrid), Vol. 10 (supl. 1): 152-156, 1999.

Wenger, Dennis R.; Hahn Gregory V. The Trapdoor Procedure for Avascular Necrosis of the Hip in Adolescents. Mapfre Medicina (Madrid), Vol. 10 (supl. 1):186-190, 1999.

Wenger, Dennis R.; Hahn Gregory V. Hip Dysplasia: Acetabular Analysis Using Three-Dimensional Computed Tomography (3D-CT) studies. Mapfre Medicina (Madrid), Vol. 10 (supl. 1)195-199, 1999.

Wenger, Dennis R.; Hahn Gregory V. Triple Innominate Osteotomy for Hip Dysplasia: Lessons Learned from Three-Dimensional Computed tomography (3D-CT) Studies. Mapfre Medicina (Madrid), Vol. 10 (supl. 1):205-209.

Ko, Jih-Yang, Shih, Chun-Hsiung, Wenger, Dennis R. Congenital Dislocation of the Knee. Journal of Pediatric Orthopedics, 19::252-259 March-April 1999.

Kim, S.S., Frick, S.L., Wenger, Dennis. Anteversion of the Acetabulum in Developmental Dysplasia of the Hip: analysis with computed tomography. Journal of Pediatric Orthopedics, 19 (4):438-42 July-August 1999

Gillingham, Bruce; Sanchez, Anthony; Wenger, Dennis R. Pelvic Osteotomies for the Treatment of Hip Dysplasia in Children and Young Adults. Journal of the American Academy of Orthopedic Surgeons: A Comprehensive Review, Vol. 7, No. 5 Sept/Oct 1999.



Skilled administrative assistants combine their efforts with the multimedia team for efficient production of our multiple publications.

Pediatric Orthopedics 19: 329-337. 1999

Wenger, Dennis R., Frick, S. L. Early Surgical Correction of Residual Hip Dysplasia: The San Diego Children's Hospital Approach. Acta Orthopedica Belgica, Vol. 65 (3): 277-287 1999.

Wenger, Dennis R., Frick, S. L. Scheuermann kyphosis. Spine. Dec 15;24(24):2630-8; discussion 2638-9. 1999-

Chambers, H.G., Weinstein, C.H., Mubarak, S.J., Wenger, Dennis R., Silva, Perthes disease. The Effect of Valproic Acid on Blood Loss in Patients with Cerebral Palsy. Journal of Pediatric Orthopedics. Nov-Dec;19(6):792-5. 1999.

Shoemaker, S.D., Comstock, C.P., Mubarak, S.J., Wenger, D.R., Chambers, H.G. Intramedullary Kirschner Wire Fixation of Open or Unstable Forearm Fracture In Children. Journal of

McNerney, Neal P., Mubarak, Scott, Wenger, Dennis R. One Stage Correction of the Dysplastic Hip in Cerebral Palsy with the San Diego Acetabuloplasty: Results and Complications in 104 hips. Journal of Pediatric Orthopedics, 20:93-103 2000.

Frick, Steven L., Kim Sung Soo, Wenger, Dennis R. Pre-and Postoperative Three-Dimensional Computed Tomography Analysis of Triple Innominate Osteotomy for Hip Dysplasia. Journal of Pediatric Orthopedics 20:116-1123 2000.

Kim, H.T., Chambers, H.G., Mubarak, S.J., Wenger, D.R. Congenital Coxa Vara: Computerized Tomographic Analysis of Femoral Retroversion and the Triangular Metaphyseal Fragment. Journal of Pediatric Orthopedics 20: 555-556 2000.

Dodgin DA, De Swart RJ, Stefko RM, Wenger DR, Ko JY. Distal Tibial/Fibular Derotational Osteotomy for Correction of Tibial Torsion: Review of Technique and Results in 63 Cases. JPO, 18(1) 95-101 Jan-Feb 1998

Akbarnia

Buoncristiani, Anthony M., Mccullen, Geoffrey, Shin, Alexander Y, Bathgate, Beth, Akbarnia, Behrooz A.: An Unusual Cause of Low Back Pain: Osteomyelitis of The Spinous Process. Spine, 23: 839-841, 1998.

Akbarnia, B.A., Spinal Instrumentation Without Fusion For The Treatment of Early Onset Scoliosis. Back Talk, Vol.21 No. 2, 1998.

Raiszadeh, K., Akbarnia, B.A.: Frontiers of Anterior Column Reconstruction. In Devlin V.J. (Ed): Anteriorspinal Column Surgery. Spine: State of The Art Reviews, Vol. 12, No. 3. Philadelphia, Hanley & Belfus, Inc., 1998.

Raiszadeh, K., Akbarnia, B.A,: Anterior Column Surgery For Lumbar Degenerative Disorders. In Devlin Vj (Ed): Anterior Spinal Column Surgery. Spine: State of The Arts Reviews, Vol. 12, No. 3. Philadelphia, Hanley & Belfus, Inc., 1998.

Raiszadeh, K., Akbarnia, B.A.: Kyphosis In Adults. In Hu S. (Ed): Adult Spine Deformity. Seminars In Spine Surgery, Vol. 10, No. 4. December, 1998: Pp367-380. W.B. Saunder, Philadelphia.

Akbarnia, B.A., Raiszadeh, K.: Pediatric Discitis. In Floman Y. (Ed): Spinal Infections. Spine: State of The Art Reviews, Vol. 13, No. 1. Philadelphia, Hanley & Belfus, 1999.

Akbarnia, B.A.: Pediatric Spine Fractures. Orthopedic Clinics of North America, Vol 30, July 1999.

Akbarnia, B.A., Asher, M., Hess, F. And Wagner, T.: Safety of The Pedicle Screw In Pediatric Patients With Scoliosis And Kyphosis. Orthopaedic Transactions, 22:1 P.252, 1998.

Lt Anthony M. Buoncristiani Mc Usnr, Lcdr Alexander Y. Shin Mc Usnr, M.B. Bathgate, And Behrooz A. Akbarnia: An Unusal Presentation of Low Back Pain Osteomyelitis of The Spinous Process. Orthopaedic Transactions, 22:4 P.1312, 1999.

Akbarnia, B.A. And Marks, Ds: Instrumentation With Limited Arthrodesis For The Treatment Of Progressive Early Onset Scoliosis. Spine: State of The Arts Reviews, Vol. 14, No. 1. Philadelphia, Hanley & Belfus, 2000.

Akbarnia, B. A., Spinal Deformities In Neurofibromatosis, Point of View. Spine 25:1 P.75, 2000




Chambers

"Research in Cerebral Palsy" Chambers, HG: in Positive Perspectives for Cerebral Palsy. A Practical Guide for Physicians, Nurses, Families and Caregivers. L Taft, editor, 1999, pp. 26-27.

"Common Orthopedic Problems" Chambers HG: Leach JL and Riley-Hagen M: in Synoptic Textbook of Pediatrics. Nyhan W, (ed.) Lea and Febinger, Malvern, PA (in press)

"Thoracic, Lumbar, and Sacral Spine Fracture and Dislocations." Chambers HG and Akbarnia B. in The

Pediatric Spine:: Principles and Practice, Weinstein SL, (ed.) Raven Press, Ltd., New York, (in press)



"Dislocations of the Joints of the Elbow" Chambers HG and Wilkins KE in Fractures in Children. Rockwood C; Wilkins KE, and Beaty J (eds.). Lippincott, New York, (in press)

"Fractures of the Proximal Radius and Ulna" Chambers HG and Wilkins KE in Fractures in Children. Rockwood, C; Wilkins KE, and Beaty J (eds.). Lippincott, New York(in press)

"Apophyseal Injuries of the Distal Humerus" Chambers HG and Wilkins KE in Fractures in Children. Rockwood C; Wilkins KE; and Beaty J (eds.). Lippincott, New York, (in press).

Mubarak

Mubarak, SJ, Wallace, CD: Complications of Supracondylar Fractures of the Elbow. Chapter IN: The Elbow and Its Disorders, Third Edition. (Editor, Bernard Morrey). W. B. Saunders Co., pps. 201-218, 2000

Newton

Newton, P.O., Wenger, D.R., Mubarak, S.J.: Neuromuscular Scoliosis. In: Rothman Simeone The Spine, 4th edition, W.B. Saunders Co., 1998.

Newton, P.O.: Klippel-Feil Syndrome. In: Spine Surgery: Master Cases, Thieme New York, Submitted 1/99.

Hahn, G.V., Newton, P.O., Wenger, D.W.: Kyphosis – Roundback, Scheuermann's Kyphosis. In: Spine Surgery: Master Cases, Thieme New York, Submitted 1/99.

Newton, P.O.: Thoracoscopic Spinal Surgery. In: The Pediatric Spine, Principles and Practice, 2nd edition, Lippincott Williams and Wilkins, Submitted 3/99.

Newton, P.O. and Wenger, D.R.: Scoliosis In: Lovell and Winter's Pediatric Orthopedics, 5th edition, Lippincott Williams and Wilkins, Submitted 4/99.

Newton, P.O.: Thoracoscopic Anterior Release and Fusion for Scoliosis with Posterior Instrumentation. In: Modern Anterior Scoliosis Surgery, Quality Medical Publishing, Inc, Submitted 2/00.

Wallace

Wallace, C.D., Mubarak, S.J.. Complications of Pediatric Supracondylar Humerus Fractures, The Elbow and its Disorders, 3rd Ed. Morrey, Saunders, Philadelphia, PA..

Wallace, C.D., "Hand Infections". Pediatric Orthopaedic Secrets, Staheli Ed. Hanley & Belfus, Inc. Philadelphia, PA

Wallace, C.D., "Upper Limb Pain". Pediatric Orthopaedic Secrets, Staheli Ed. Hanley & Belfus, Inc. Philadelphia, PA

Wenger

Hahn, G.V., Newton, P.O., Wenger, D.R.,: Kyphosis _ Roundback, Scheuermann's Kyphosis. In: Spine Surgery: Master Cases, Thieme New York, Submitted 1/99

Newton, P.O., Wenger, D.R: Scoliosis In: Lovell and Winter's Pediatric Orthopedics, 5th edition, Lippincott Williams and Wilkins, Submitted 4/99

Akbarnia

Akbarnia, B.A., Asher, M.: Isola Instrumentation For Fractures. In Spinal Instrumentation Technique Manual. Mccarthy, R.E (Ed): Scoliosis Research Society. 1998.

Akbarnia, B.A., Mccarthy, R.E.: Pediatric Isola Instrumentation Without Fusion For The Treatment Of Progressive Early Onset Scoliosis. In Spinal Instrumentation Techniques, Maccarthy, R.E (Ed): Scoliosis Research Society. 1998.

Richard B.S., Mc Carthy R.E. And Akbarnia, B.A.: Back Pain In Childhood And Adolescence. Instructional Course Lectures. Vol. 48, 1999. American Academy Of Orthopaedic Surgeons, Chicogo, Ill. Pp 525-542.



Newton

Newton, P.O.: Thoracoscopic Approach for the Treatment of Idiopathic Scoliosis. Spinal Frontiers, 5:1-4, 1998.

Stein, M.T., Newton, P.O., Al-Mateen, M., Pantell, R.: Challenging Case Discussion, "By the way,...her foot is turned out.", J Dev Behav Pediatr 20:290, 1999.

Newton, P.O., Ballock, R.T., Bradley, J.S.: Oral Antibiotic Therapy of Bacterial Arthritis. Concise Reviews of Pediatric Infectious Diseases, Dec 1999:1102-1103.

Newton, P.O.: Open and Endoscopic Anterior Approached to Spinal Deformity. Spine: State of the Art Reviews, Strategies in Pediatric Spine, 14:103-114, 2000, Hanley & Belfus, Inc.

Betz, R.R., Lenke, L.G., Harms, J., Clements, D.H., Lowe, T.G., Haher, T.R., Newton, P.O., Merola, A.A., Wenger, D.R.: Anterior Instrumentation. Spine: State of the Art Reviews, Strategies in Pediatric Spine, 14:115-126, 2000, Hanley & Belfus, Inc.

Wallace

The Growing Hand - Diagnosis and Management of the Upper Extremity in Children, Amit Gupta, Simon P.J. Kay, and Lewis R. Scheker. Mosby-Harcourt Publishers Ltd., London, 2000, 1,176 pages. Price \$350.00. Published in Journal of Pediatric Orthopedics 20:693-695, 2000

Wenger

Great orthopedic care requires a perfect cast.

Cerebral Palsies: Epidemiology and Causal Pathways. Fiona Stanley, Eve Blair, and Eva Alberman (Clinics in Developmental Medicine Series No. 151), MacKeith Press 2000, 251 pp. Price: \$64.95. Published in Journal of Pediatric Orthopedics 20:693-695.

The Growing Hand-Diagnosis and Management of the Upper Extremity in Children. Amit Gupta, Simon P.J. Kay, and Lewis R. Scheker. Mosby-Harcourt Publishers Ltd, 2000, 1,176 pp. Price: \$350.00. Published in Journal of Pediatric Orthopedics 20:694-695.

Arthrogryposis: A Text Atlas, Lynn T. Staheli, Judith G. Hall, Kenneth M. Jaffe, and Diane O. Paholke, editors. Cambridge University Press, Cambridge University Press, Cambridge, 1998, 178 pp. Price: \$85.00.

Published in Journal of Pediatric Orthopedics 19:138, 1999.

The Spine: Master Techniques in Orthopedic Surgery: David S. Bradford, editor. Lippincott-Raven, Philadelphia, 1997, 505 pp. Price \$189.00. Published in Journal of Pediatric Orthopedics 19:277-278, 1999.


Operative Hip Arthroscopy: J.W. Thomas Byrd, editor. Thieme Publishers, New York and Stuttgart, 1998, 220 pp. Price \$129.00. Published in Journal of Pediatric Orthopedics 19:277-278, 1999.

Orthopedic Management of Spina Bifida Cystica, 3rd edition, Nigel Broughton and Malcolm Menelaus. W. B. Saunders Company, Philadelphia, 1998, 200 pp. Price \$90.00. Published in Journal of Pediatric Orthopedics 19:277-278, 1999.

The Back Pain Revolution: Gordon Waddell, Churchilll-Livingstone, Edinburgh/New York, 1998, 438 pp. Price \$60.00. Published in Journal of Pediatric Orthopedics 19:556-557, 1999.

Kinderorthopadie in der Praxis, Fritz Hefti, MD, editor. Springer-Verlag, Berlin/Heidelberg/New York, 1997, 784 pp. Price 306 Swiss francs. Published in Journal of Pediatric Orthopedics 19:556-557, 1999.

Atlas of Spine Surgery: Robert b. Winter, MD, John W. Lonstein, MD, Francis Dennis, MD, Michael B. Smith, MD, editors. W. B. Saunders, Philadelphia 1995, 569 pp. Price \$150.00. Published in Journal of Pediatric Orthopedics 19:556-557, 1999.



The Spine Master Techniques in Orthopedic Surgery, David S. Bradford, editor. Lippincott-Raven, Philadelphia, 1997, 505 pages. Price \$189.00. Published in Journal of Pediatric Orthopedics 19:277-278, 1999.

Operative Hip Arthroscapy, J.W. Thomas Byrd, editor. Thieme Publishers, New York and Stuttgart, 1998, 220 pages. Price \$129.00. Published in Journal of Pediatric Orthopedics 19:277-278, 1999.

Orthpedic Management of Spina Bifida Cystica, 3rd edition, Nigel Broughton and Malcolm Menelaus. W.B. Saunders Company, Philadelphia, 1998, 200 pages. Price \$90.00. Published in Journal of Pediatric Orthopedics 19:277-278, 1999.

Textbook of Disorders and Injuries of the Musculoskeletal System, 3rd edition, Robert B. Salter. Williams & Wilkins, Baltimore, 1999, 685 pages. Price \$49.95. Published in Journal of Pediatric Orthopedics 20:132, 2000


Lexicon of Orthopedic Etymology, Mohammad Diab. Harwood Academic Publishers, Amsterdam, 1999. 439 pages. Price \$92.00. Published in Journal of Pediatric Orthopedics 20:276, 2000

Cerebral Palsies: Epidemiology and Casual Pathways, Fiona Stanley, Eve Blair, and Eva Alberman (Clinics in Developmental Medicine Series No. 151). MacKeith Press (distributed by Cambridge University Press), 2000, 251 pages. Price \$64.95. Published in Journal of Pediatric Orthopedics 20:693-695, 2000

The Growing Hand - Diagnosis and Management of the Upper Extremity in Children, Amit Gupta, Simon P.J. Kay, and Lewis R. Scheker. Mosby-Harcourt Publishers Ltd., London, 2000, 1,176 pages. Price \$350.00. Published in Journal of Pediatric Orthopedics 20:693-695, 2000

Educational Program's

Visiting Professors at Children's Hospital-San Diego



Klaus Parsch - April 1999 Olga Children's Hospital Stuttgart, Germany

Professor of Orthopedic Surgery University of Heidelberg



Vern Tolo - March 2000 Children's Hospital - Los Angeles Los Angeles, California

Professor of Orthopedic Surgery University of Southern California

The annual visiting professor program at children's hospital - San Diego brings orthopedic surgeons with an international reputation to exchange ideas with our staff, fellows, residents, and medical students.

Note: Our April 2001 Visiting Professor will be Jean Dubousset, Professor of Orthopedic Surgery, University Rene Descartes, Paris.



Chambers

Use of Botulinum Toxin in the Management of the Near Drowning Patient American Academy for Cerebral Palsy and Developmental Medicine San Antonio, TX September 1998 (Nominated for Richmond Award)

Occupational Therapy and the Upper Extremity in Cerebral Palsy Occupational Therapy Association of California San Diego, CA October 1998

Les Problemes Orthopediques chez les Handicapes Cerebraux College de Medicine et de Pharmacie Port-au-Prince, Haiti January 1999

Botulinum Toxin: Action and Indications for Use in Spasticity Management. American Academy of Orthopedic Surgeons National Association of Orthopedic Nurses Anaheim, CA February 1999

Intramedullary Fixation for Diaphyseal Radius and Ulna Fractures Western Orthopedic Association Coronado, CA, August 1999

The Role of Rectus Femoris Transfer in Cerebral Palsy Denver Children's Hospital Denver, CO, August 1999

The Treatment of Spasticity National Developmental Disabilities Conference San Diego, CA September 1999

Fractures as Viewed by Different Clinicians: Radiology, Orthopedics, and Pediatrics And Social Work (with Wendy Wright, MD, Mel Senac, MD, and Andrea MacKay, LSW) San Diego Conference on Responding to Child Maltreatment San Diego, CA January 2000

The Natural History of Equinus in Cerebral Palsy Discussant Equinus Ankle in Cerebral Palsy Workshop American Academy for Cerebral Palsy and Developmental Medicine United Cerebral Palsy Research and Education Foundation Phoenix, AZ February 2000

Extraarticular Drilling of Osteochondritis Dissecans Lesion of the Knee in Children and Adolescents Pediatric Orthopedic Society of North America Vancouver, British Columbia May 2000

Percutaneous Lavage of the Septic Hip in Children
Pediatric Orthopedic Society of North America
Vancouver, British Columbia May 2000
Crouch Gait and "Apparent Equinus' in Cerebral Palsy
International Symposium on the Use of Botulinum Toxin in Cerebral Palsy
Lake Maggiore, Italy June 2000

Pharmacologic and Surgical Treatment of Congenital Torticollis
Pediatric Skull Deformities and Congenital Torticollis: How to Avoid Errors in Diagnosis and Treatment-An update for Pediatricians
San Diego, California August 2000

College de Medecine et de Pharmacie Port-au-Prince, Haiti January 1999

Kaye Wilkins Pediatric Orthopedic Visiting Professor University of Texas at San Antonio Christus Santa Rosa Hospital Wilford Hall Air Force Medical Center San Antonio, TX April 2000

V∞ Congreso Internacional Del Capitulo Argentino Neuroortopedia Buenos Aires, Argentina September 2000

Canadian Spasticity Advisory Board Toronto, Ontario, Canada September 2000

Richard Lindseth Visiting Professor in Pediatric Orthopedics

University of Indiana Indianapolis, IN September 2000

CONFERENCES HOSTED - Chambers

Pediatric and Adolescent Sports Medicine



Ready for real life! (graduation - 2000)

San Diego, California March 1999

Course Co-Director (with Mark Bracker, MD)

Brain Injuries in Children

Knee Ligament Injuries

Torsional Deformities of the Lower Extremities

Flatfeet in Children

Sports in Children with Disabilities

Pediatric and Adolescent Sports Medicine

San Diego, California February 2000

Course Co-Director (with Mark Bracker, MD)

Knee Ligament Injuries in Children

Sports in Children with Disabilities

Developmental Disabilities: A Primer for Primary Care Providers

San Diego, California July 2000

Course Director

What are the Developmental Disabilities?

Introduction to the NCMRR and WHO Models of Disability

Cerebral Palsy

Spasticity: Introduction and Management

Treatment of Spasticity: Oral Medication, Botulinum Toxin, Intrathecal

Baclofen, and Rhizotomy

The Adult with a Disability- Medical, Social and Economic Concerns

Management of Spasticity in Children with Cerebral Palsy: A integrated Approach.

San Diego, California August 2000

Course Director with Mark Gormley, MD

Examination of the Child with CP

Lower Extremity Surgery in CP

Interpretation of Motion Analysis Data

San Diego, CA October 2000

Pattern Recognition at the Ankle

Clinical Applications of Kinematic Data

The Future of Gait Analysis

Laboratory Session Instructor

INSTRUCTIONAL COURSE FACULTY - Chambers

American Academy For Cerebral Palsy and Developmental Medicine

San Antonio, TX September 1998

Instructional Courses

Functional Problems and Treatment of the Hip in Patients with Cerebral Palsy

Functional Problems and Treatment of the Knee in Patients with Cerebral Palsy



Our specialized Botox clinic contributes to state-ofthe-art care for cerebral palsy patients.

Committees

Committee on Treatment Outcome-Chairman Committee on International Affairs

Interpretation of Motion Analysis Data

San Diego, CA September 1998

Administration and Funding of Motion

Analysis Lab

Outcome Research in Motion Analysis Laboratory Workshop Instructor

American Academy of Pediatrics San Francisco, CA October 1998 Disabilities and the Child Athlete

Cerebral Palsy: New Developments for Optimal

Management

Los Angeles, CA March 1999

Surgical Treatment of Cerebral Palsy **Spasticity Workshops**



Fellow graduation day - 1999.

American Academy for Cerebral Palsy and Developmental Medicine Washington, DC September 1999

Instructional Courses

Functional Problems and Treatment of the Ankle in Patients with Cerebral Palsy Functional Problems and Treatment of the Knee in Patients with Cerebral Palsy Walking into Adulthood- Adults with Cerebral Palsy Breakfast with the Experts: Crouch Gait and Single Stage Surgery

Committees

Committee on Treatment Outcomes-Chairman

Mubarak

Mubarak, SJ: Fractures About the Knee. Visiting Professor. Hospital de Especialidades Centro Medico Nacional de Occidente Division de Ortopedia meeting, Puerto Vallarta, Mexico, August 1, 1998.

Mubarak, SJ: Iatrogenic Tibio-Fibular Synostosis in the Child: Effects on Growth, Alignment and Function. International Pediatric Orthopedic Think Tank Annual Meeting, London, England, October 23, 1998.

Mubarak, SJ: DDH and Dislocation. Instructional Course Instructor. American Academy of Orthopedic Surgeons annual meeting, Anaheim, CA, February 5, 1999.

Mubarak, SJ: Femoral Fractures in Children and Adolescents: Consensus and Controversy. Cost Analysis of Femoral Fractures in Children. Instructional Course Instructor. American Academy of Orthopedic Surgeons annual meeting, Anaheim, CA, February 8, 1999.

Mubarak, SJ: Scoliosis: Etiology, Non-operative Treatment. San Diego Spinal Conference, San Diego, CA, February 13, 1999.

- Mubarak, SJ: Compartment Syndromes. Guest Lecturer. SICOT Annual Meeting, Sydney, Australia, April 15, 1999.
- Mubarak, SJ: Supracondylar Fractures. Amer. Osteopathic Academy of Orthopedics, 39th Annual Postgraduate Seminar, Scottsdale, AZ, May 2, 1999.
- Mubarak SJ: Lateral Condylar Fractures. Amer. Osteopathic Academy of Orthopedics, 39th Annual Postgraduate Seminar, Scottsdale, AZ, May 2, 1999.
- Mubarak, SJ: Tibiofibular Synostosis Complicating Leg Surgery in Children: Effects on Growth and Alignment. Amer. Bone & Joint Surgeons annual meeting, Orlando, FL, May 14, 1999.
- Mubarak, SJ: Treatment of Longitudinal Epiphyseal Bracket in the Foot Before Ossification. POSNA annual Meeting, Lake Buena Vista, FL, May 17, 1999.
- Mubarak, SJ: Pericapsular Acetabuloplasty for Treatment of the Dysplastic Hip in Cerebral Palsy: Results and Complications in 104 Patients. POSNA annual meeting, Lake Buena Vista, FL, May 19, 1999.
- Mubarak, SJ: Supracondylar Fractures: Evaluation and Work-up. Instructional Course Instructor. AAOS Orthopedic Trauma: Perspectives for the New Millennium Course, Santa Fe, NM, May 21, 1999.
- Mubarak, SJ: Elbow Injuries in Children. Instructional Course Instructor. AAOS Orthopedic Trauma: Perspectives for the New Millennium Course, Santa Fe, NM, May 21, 1999.
- Mubarak, SJ: Femur Fractures: Nonoperative Management. Instructional Course Instructor. AAOS Orthopedic Trauma: Perspectives for the New Millenium Course, Santa Fe, NM, May 21, 1999. Mubarak, SJ: Management of Elbow Fractures in Children. WOA annual meeting, San Diego, CA, August 1, 1999.
- Mubarak, SJ: Management of Fractures of the Distal Humerus in the Child. Visiting Professor. Southern Illinois University School of Medicine, Springfield, IL, September 10, 1999.
- Mubarak, SJ: Management of Femoral Shaft Fractures in Children. Visiting Professor. Southern Illinois University School of Medicine, Springfield, IL, September 10, 1999.
- Mubarak, SJ: Diagnosis and Management of Acute Compartment Syndrome. Visiting Professor. Southern Illinois University School of Medicine, Springfield, IL, September 10, 1999.
- Mubarak, SJ: Anterior Ankle Compartment Syndrome. International Pediatric Orthopedic Think Tank Annual Meeting, Montreal, Canada, October 14, 1999.
- Mubarak, SJ: Orthopedic Management of Children with Duchenne Muscular Dystrophy. Visiting Professor, Shriners Hospital for Children, Greenville, SC, November 18, 1999.
- Mubarak, SJ: Early Management of Hip Dysplasia: Use of Ultrasound and the Pavlik Harness. Visiting Professor, Shriners Hospital for Children, Greenville, SC, November 18, 1999.
- Mubarak, SJ: Acute Compartment Syndromes. Pan Pacific Surgical Society, Honolulu, HI, February 1, 2000.

Mubarak, SJ: Femoral Fracture Management and Cost Analysis. Pan Pacific Surgical Society, Honolulu, HI, February 1, 2000.

Chambers, HG, Bruffey, J, Mubarak, SJ: Extraarticular Drilling of Osteochondritis Dissecans Lesions of the Knee in Children and Adolescents. POSNA annual meeting, Vancouver, Canada, May 2, 2000.

Mubarak, SJ: Extensor Retinaculum Syndrome of the Ankle. POSNA annual meeting, Vancouver, Canada, May 4, 2000.

Mubarak, SJ: Early Detection and Treatment and it's Complications: Pavlik Harness. IFPOS Symposium, Vancouver, Canada, May 4, 2000.

Mubarak, SJ: Management of Femur Fractures. Visiting Professor, University of Vermont, Burlington, VT, May 19, 2000.



The orthopedic technician team provides not just cast and equipment expertise but in addition, excellence in patient case management and patient education.

Mubarak, SJ: Management of Cerebral Palsy Hip. Visiting Professor, University of Vermont, Burlington, VT, May 20, 2000.

Mubarak, SJ: Management of Cerebral Palsy Foot/Ankle. Visiting Professor, University of Vermont, Burlington, VT, May 20, 2000.

Mubarak, SJ: Arthrography: When and How is it Helpful? Nemours and DuPont Institute 3rd International Pediatric Orthopedic Symposium, San Francisco, CA, May 26, 2000.

Mubarak, SJ: Common Fractures about the Elbow. Nemours and DuPont Institute 3rd International Pediatric Orthopedic Symposium, San Francisco, CA, May 27, 2000.

Mubarak, SJ: Compartment Syndromes: Common and Unusual. Nemours and DuPont Institute 3rd International Pediatric Orthopedic Symposium, San Francisco, CA, May 28, 2000.

Mubarak, SJ: Management of Supracondylar Fractures. Visiting Professor. University of Iowa, Iowa City, IA, June 2, 2000.

Mubarak, SJ: Gorilla Tactics in Orthopedic Surgery. Visiting Professor. University of Iowa, Iowa City, IA, June 2, 2000.

Mubarak, SJ: Supracondylar Fractures: Evaluation and Management. AAOS Orthopedic Trauma: Perspectives for the New Millennium, Santa Barbara, CA, June 9, 2000.

Mubarak, SJ: Femur Fractures: Non-operative Management. AAOS Orthopedic Trauma: Perspectives for the New Millennium, Santa Barbara, CA, June 9, 2000.

Mubarak, SJ: Fractures Around the Knee: AAOS Orthopedic Trauma: Perspectives for the New Millennium, Santa Barbara, CA, June 9, 2000

Mubarak, SJ: Compartment Syndromes of the Forearm. Instructional Course Instructor. AAOS Surgical Techniques for Managing Pediatric Orthopedic Trauma, Rosemont, IL, July 7, 2000.

Newton

Newton, P.O., Shea, K.G., Granlund, K.: Defining the Pediatric Spinal Thoracoscopy Learning Curve: 65 Consecutive Cases. 33rd Annual Meeting of the Scoliosis Research Society, New York City, NY, September 18, 1998.

Newton, P.O., Shea, K.G., Granlund, K.: Defining the Pediatric Spinal Thoracoscopy Learning Curve: 65 Consecutive Cases. 13th Annual Meeting of the North American Spine Society, San Francisco, CA, October 29, 1998.

Newton, P.O.: Defining the Pediatric Spinal Thoracoscopy Learning Curve. 66th Annual Meeting of the American Academy of Orthopaedic Surgeons, Pediatric Orthopedic Society of North America Specialty Day, Anaheim, CA, February 7, 1999.

Evans, S.J., Newton, P.O., Wathey, C., Estabrook, M., Johnson, M.C., Bradley, J.S., Ballock, R.T.: A Comparison of Early vs. Late Conversion from Intravenous to Oral Therapy in the Treatment of Bacterial Arthritis. American Federation for Medical Research, Western Section, Carmel CA, January 29, 1999, J of Investigative Medicine 47(2):51A, 1999.

Evans, S.J., Newton, P.O., Wathey, C., Estabrook, M., Johnson, M.C., Bradley, J.S., Ballock, R.T.: A Comparison of Early vs. Late Conversion from Intravenous to Oral Therapy in the Treatment of Bacterial Arthritis. Annual Meeting of the Pediatric Orthopedic Society of North America, Lake Buena Vista, FL, May 19, 1999.

Newton, P.O., Evans, S.J., Wathey, C., Estabrook, M., Johnson, M.C., Bradley, J.S., Ballock, R.T.: A Comparison of Early vs. Late Conversion from Intravenous to Oral Therapy in the Treatment of Bacterial Arthritis. 63rd Annual Meeting of the Western Orthopedic Association, San Diego, CA, July 31, 1999.

Newton, P.O., Shea, K.G., Granlund, K.: Defining the Pediatric Spinal Thoracoscopy Learning Curve: 65 Consecutive Cases. 63rd Annual Meeting of the Western Orthopedic Association, San Diego, CA, August 4, 1999.

Lee, S., Mahar, A., Farnsworth, C., Weinstein, C., Newton, P.O. Betz, R.R., Lenke, L.G., Lowe, T.G., Clements, D.H., Merola, A., Haher, T., Newton, P.O., Wenger, D.R., Huss, G.K., Blanke, K.: Comparison of Anterior vs. Posterior Instrumentation for Correction of Thoracic Adolescent Idiopathic Scoliosis: Analysis by an Objective Radiographic Scoring System. 34th Annual Meeting of the Scoliosis Research Society, San Diego, CA, September 23, 1999.

Lenke, L.G., Betz, R.R., Merola, A., Clements, D.H., Newton, P.O., Lowe, T.G.: Curve Prevalence of a New Classification of Adolescent Idiopathic Scoliosis: Can Classification Predict Treatment?, 67th Annual Meeting of the American Academy of Orthopedic Surgeons, Orlando, FL, March 17, 2000.

Mahar, A., Lee, S., Newton, P.O.: Biomechanical Analysis of Ender's Nail Fixation in Transverse and Comminuted Fractures of the Femur. 27th Annual David H. Sutherland Pediatric Visiting Professorship, San Diego, CA, March 29, 2000.

Sink, E., Newton, P.O.: Sagittal Plane Assessment of the Luque-Galveston Instrumentation Technique. 27th Annual David H. Sutherland Pediatric Visiting.: Thoracoscopic Spinal Fusion – Autograft vs. Allograft Gel in a Caprine Model. 27th Annual David H. Sutherland Pediatric Visiting Professorship, San Diego, CA, March 29, 2000.

Newton, P.O., Mahar, A. T., Lee, S.S.: Ender's Nail Fixation of Pediatric Femur Fractures: A Biomechanical Analysis Using Synthetic Bone Model. Annual Meeting of the Pediatric Orthopedic Society of North America, Vancouver, BC, May 2, 2000.

Betz, R.R., Lenke, L.G., Lowe, T.G., Clements, D.H., Merola, A., Haher, T., Newton, P.O., Wenger, D.R., Huss, G.K., Blanke, K.: Comparison of Anterior versus Posterior Instrumentation for Correction of Thoracic Adolescent Idiopathic Scoliosis: Analysis by an Objective Radiographic Scoring System. Annual Meeting of the Pediatric Orthopedic Society of North America, Vancouver, BC, May 3, 2000.



Another happy fellow graduation day - 2000

Chambers, H.G., Meyers, L., Wallace, C.D., Newton, P.O.: Percutaneous Lavage of the Septic Hip in Children. Annual Meeting of the Pediatric Orthopedic Society of North America, Vancouver, BC, May 3, 2000.

Newton, P.O.: Video Demonstration: Thoracoscopic Treatment of Scoliosis. Anterior Treatment of Scoliosis Seminar, Chicago, IL, December 4, 1998.

Newton, P.O.: Thoracoscopic Correction of Pediatric Spinal Deformity. The Management of Vertebral Intercorporeal Disorders, GICD Meeting, Chicago, IL, December 6, 1998.

Newton, P.O.: Thoracoscopic Approach to the Anterior Spine, San Diego Scoliosis Association Spinal Conference, February 13, 1999.

Newton, P.O.: Management of Femoral Fractures in Children Including Use of Elastic Femoral Intramedullary Nails. Pediatrics Symposium at 63 rd Annual Meeting of the Western Orthopedic Association, August 1, 1999.

Visiting Professor, AACD Rehabilitation Hospital, Sao Paulo, Brazil, June 22 – 25, 1999 Pediatric Spinal Thoracoscopy, Indications and Technique Thoracoscopic Anterior Spinal Release, Video demonstration Spinal Thoracoscopy Learning Curve and Outcomes Endoscopic Spinal Surgery Below the Diaphragm The Utility of 3D CT Scanning in Congenital Scoliosis Early Conversion to Oral Antibiotics in Pediatric Septic Arthritis

Visiting Professor, Italian Hospital, Buenos Aires, Argentina, June 28 – July 1, 1999
Pediatric Spinal Thoracoscopy, Indications and Technique
Thoracoscopic Anterior Spinal Release, Video demonstration
Spinal Thoracoscopy Learning Curve and Outcomes
Argentine Orthopedic and Traumatology Association, VATS in Adolescent Idiopathic Scoliosis
Experimental Lab VATS Demonstration

Newton, P.O.: Thoracoscopic Instrumentation, Animal Studies. Scoliosis Research Society Tutorial, Philadelphia, PA, October 26, 1999

Newton, P.O.: Limb Length Equalization. AAOS Course, Pediatric Orthopedics: Current Perspectives and Techniques, San Diego, CA, December 3, 1999.

Newton, P.O.: Spinal Problems in Young Athletes. AAOS Course, Pediatric Orthopedics: Current Perspectives and Techniques, San Diego, CA, December 3, 1999.

Newton, P.O.: Anterior Release Of Adolescent Idiopathic Scoliosis / Kyphosis with Fusion. Endoscopic Approaches to the Thoracic Spine, Medical Education and Research Institute Course, Memphis, TN, February 5, 2000.

Newton, P.O.: Thoracoscopy for scoliosis. National Association of Orthopedic Nurses AAOS Annual Meeting, Orlando, FL, March 15, 2000.

Newton, P.O.: Anterior Release Of Adolescent Idiopathic Scoliosis / Kyphosis with Fusion. Endoscopic Approaches to the Thoracic Spine, Medical Education and Research Institute Course, Memphis, TN, April 1, 2000.

Visiting Professor, 30th Anniversary Course of the Scoliosis Center of the Italian Hospital of Buenos Aires: Advances in the treatment of deformities of the vertebral column. Buenos Aires, Argentina, June 29 - 30, 2000

Presentation: Experimental Studies in Thoracoscopic Anterior Fusion and

Instrumentation

Panel Discussion: Scoliosis in Children and Adults
Moderator: Congenital Scoliosis and Kyphosis

Presentation: Clinical Experience of Thoracoscopic Anterior Scoliosis Correction

Panel Discussion Scheuermannn's, Spondylolysis, Spondylolisthesis

Newton, P.O.: The Learning Curve in Thoracoscopic Procedures: Orthopedic Perspective. AAOS Minimally Invasive Spine Surgery Course, July 21-23, 2000.

Sutherland

"Instrumented Motion Analysis: A Clinical Tool International Gait Symposium. Hong Kong, February 8-16, 1998.

"Cerebral Palsy: The Dynamics of Diagnosis and Treatment" Discovery International, Boston, MA February 1998.

"The History of Modern Gait Analysis" David H. Sutherland Visiting Professorship San Diego, CA April 1998.

"Double-Blind Study of Effects on Gait of Injections into the Gastrocnemius Muscle in Cerebral Palsy Patients".

North American Society of Gait and Clinical Movement Analysis (NASGCMA), San Diego, CA April 1998.

1999

International Society of Biomechanics XVII Congress

Objective measurements in clinical decisions for children with cerebral palsy. Calgary, Canada August 8-13, 1999

2000

"The Treatment of Cerbral Palsy with Botulinum Toxin (BOTOX) Type A" 6th Annual Conference of Paediatric Orthopaedics Delhi, India, February 29 and March 2, 2000

"Orthopaedic Evaluation of Cerebral Palsy", ""Double-Blind Study of Effects on Gait of Injections into the Gastrocnemius Muscle in Cerebral Palsy Patients", "Overview of Pharmacological Management (BOTOX)", "Spastic Rectus and Stiff Knee Gait in Cerebral Palsy", "The Foot in Cerebral Palsy", "Pattern Recognition of Knee Problems and Their Orthopaedic Management", "Double Innominate Sutherland Osteotomy". Paediatric Orthopaedic Society of India (POSI) Bombay, India, March 5 – 8, 2000

Wallace:

Myelomeningocele (Spina Bifida); Developmental Disabilities, UCSD School of Medicine/Children's Hospital and Health Center, La Jolla, Ca. 7/27/00

Fractures of the Lower Extremities, Scripps Mercy Hospital Pediatric Grand Rounds, San Diego, Ca. 7/19/00


Managing Spasticity in Cerebral Palsy with Review of Continuous Intrathecal Medication Background, San Diego, Ca. 6/16/00

Osteomyelitis and Joint Sepsis Orthopaedic resident's teaching conference, San Diego, Ca.6/23/00

Congenital Upper Extremity Erb's Palsy, Sprengels and Torticollis, Scripps Mercy Hospital Pediatric Grand Rounds, San Diego, Ca. 5/17/00 Managing Toeing In/Metatarsus Varus and Clubfoot Orthopaedic resident's teaching conference, San Diego, Ca. 5/5/00

Osteomyelitis and Joint Sepsus Orthopaedic resident's teaching conference, San Diego, Ca 3/10/00

Managing Toeing In/Metatarsus Varus and Clubfoot Orthopaedic resident's teaching conference, San Diego, Ca. 1/7/00



Our affiliation with the San Diego Naval Hospital Training Program includes training navy residents as well as cooperation in educational programs.

Pediatric Orthopedics in the Neonatal Period, Pediatric Grand Rounds, Scripps/Mercy Hospital, San Diego Ca. 10/21/99

Development of the Musculoskeletal System UCSD School of Medicine, 11/1/98

Fine Wire EMG Use in the Evaluation of Upper Extremities in the Patient with Cerebral Palsy. Children's Hospital Gait Course 10/10/98

Common Pediatric Hand Injuries, UCSD Orthopaedic Resident's teaching conference, San Diego, CA 9/16/98

Wenger

1998

"Technique for Triple Innominate Osteotomy Based on 3-D CT Analysis of Complications" POSNA Annual Meeting Cleveland, OH, May 1998

"Evaluation and Classifications of Hip Dysplasia Using Three Dimensional CT Scans (3D-C)"
"Early Surgical Correction of Residual Dysplasia: The San Diego Children's Hospital Approach"
Orthopedica Belgica and Belgian Association of Paediatric Orthopedic (BAPO)
Lourain la Neuva, Belgium, May 1998

- "Osteotomy for AVN: The Role of Lesion Size, Technical Tips"
- "Trap Door Procedure"
- "Planning Osteotomies Based on 3-D Imaging"
- "Other Options for Acetabular Reconstruction"
- "Partial Physeal Closure: Prevention, Assessment and Treatment"

The International Pediatric Orthopedic Symposium

The Nemours Children's Clinics and The Alfred duPont Hospital for Children

of the Nemours Foundation

Orlando, FL, May 1998

- "Flat Foot: Current Diagnosis and Treatment"
- "Developmental dysplasia of the Hip: Treatment in the Older Child"
- "Management of Neuromuscular Scoliosis"
- "Management of Hip Problems in Cerebral Palsy"

Sociedad Argentina de Ortopedia Y Traumatologia Infantil

Buenos Aires, Argentina, October 5 - 7, 1998

- "Human Hip Dysplasia"
- "Dysplasia and Developmental Dislocation of the Hip: Techniques of Open Reduction"
- "The Hip in Cerebral Palsy"
- "Perthes Disease: The Current Status"
- "Perthes Disease: Evolution of Other Current Containment Strategies"

International Paediatric Orthopedic Hip Surgery Course

Zurich, Switzerland, October 26 – 27, 1998

- "Surgical Treatment Perthes Disease (Other Containment Strategies)"
- "Delayed Onset Paraplegia Following Scoliosis Surgery"

IPOTT

Moderator of Preliminary Scientific Program

London, England, October 1998

"The Evolution of Surgical Management for Thoracic Scoliosis" Management of Intercorporeal Disorders, GICD – USA Chicago, IL, December 1998

"Patient Selection – Indications for Anterior Surgery in Pediatric Scoliosis"

"Indications for Combined Anterior and Posterior Surgery"

Anterior Treatment of Scoliosis, GICD - USA

Chicago, IL, December 1998

1999

"Legg-Calve-Perthes Disease: Current Concepts"

"Developmental Hip Dysplasia and Dislocation"

American Academy of Orthopedic Surgeons Instructional Course Lecture

Annual Meeting

Anaheim, CA, February 1999

"Managed Care Has Lead to a Decreased Quality of Orthopedic Care for Most Children"

Special Debate (Pro: The Rev. Wilton Bunch, MD; Con: Dennis R. Wenger, MD)

Pediatric Orthopedic Society of North America

Specialty Day

Anaheim, CA, February 1999

"Surgical Correction of Adolescent Scoliosis"

The Scoliosis Association, Inc. National Organization

San Diego Spinal Conference

San Diego, CA, February 1999

Fundacion Mapfre Medicina, Chair: Dr. Javier Albaniana

Madrid, Spain, March 1999

"Hip Dysplasia in Childhood"

"3-D CT Analysis of Hip Dysplasia"

"Legg-Perthes Disease – Current Concepts"

Children's Hospital Medical Center - Cincinnati

Annual Spring Visiting Professor

Cincinnati, Ohio, April 22-24, 1999

"Acetabular Rotation in the Older Child: 3-D CT Analysis of the Triple Innominate Osteotomy"

The Salter Society Annual Meeting

The Hospital for Sick Children, Division of Orthopedic Surgery

Toronto, Canada, May 1999

[&]quot;Avascular Necrosis in Slipped Capital Femoral Epiphysis – Analysis and Treatment Concepts"

[&]quot;The Trapdoor Procedure for Avascular Necrosis of the Hip in Adolescents"

[&]quot;Hip Dysplasia: Acetabular Analysis Using Three-Dimensional Computed Tomography Studies"

[&]quot;Triple Innominate Osteotomy for Hip Dysplasia: Lessons Learned from Three-Dimensional Computed Tomography (3D-CT) Studies"

[&]quot;Intramedullary Pins and Rods: Indications and Complications"

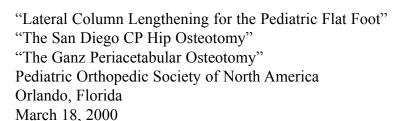
[&]quot;Development Dysplasia of the Hip: Diagnosis and Treatment Strategies"

"Angular Deformities of the Lower Limbs in Children: Treatment Strategies" Philippine Orthopedic Association Golden Anniversary Congress Committee on Scientific Programme Manila, Philippines, November 1999

"Analysis of Shelf Acetabuloplasty Using 3-D CT Methods" International Pediatric Orthopedic Think Tank Meeting Montreal, Canada October 13-16, 1999

2000

"Flat Feet and Torsional Deformities"
Pediatric & Adolescent Sports Medicine Conference
San Diego, CA
February 17-19, 2000



"Comparison of Anterior Versus Posterior Instrumentation for Correction of Thoracic Adolescent Idiopathic Scoliosis: Analysis by an Objective Radiographic Scoring System" Vancouver, WA May 01-03, 2000

"Management of Elbow Fractures in Children"

"Management of the Unstable Hip in Cerebral Palsy"

"Scoliosis Treatment in Cerebral Palsy"

"Idiopathic Scoliosis – Current Evaluation and Management"

"Surgical Treatment of Hip Dysplasia in Children"

"Complications of Pelvic Osteotomy"

"Triple Innominate Osteotomy in Hip Dysplasia"

"San Diego Hip Osteotomy for Cerebral Palsy"

6th Annual Conference of Paediatric Orthopedic Society of India

Mumbai, India

March 05-08, 2000

"Severe Progession of Flatfoot"

"Deformity Following Healing of Tibial Shaft Fracture in Mild Valgus" Internation Pediatric Orthopedic Think Tank Stuttgart, Germany



Clubfoot casting requires staff focus.

"Legg-Calve-Perthes Disease"

"Treatment by Triple Innominate Osteotomy – The Child's Hip (Symposium)

University Clinic – Vienna Austria (Vienna Kvankenhaus)

September 25, 2000

"Legg-Calve-Perthes -Current Concepts"

"Diagnosis and Treatment of Idiopathic Scoliosis"

"DDC - Treatment in the Older Child"

"Management of Common Angular and Rotatory

Abnormalities of Lower Extremities"

SMOP 2000

Guanajuato, Mexico

November 02-04, 2000

Visiting Professorships and Lectures

Visiting Professor

20th Brandon Carrell Visiting Professorship – Texas Scottish Rite Hospital for Children

Texas Scottish Rite Hospital for Children, Dallas, TX, April 1998

"The Orthopedic Career - Managed Care for your Life"

"Treating Scoliosis in Adolescents - A Generation of Progress"

"Analysis and Treatment of Residual Hip Dysplasia in Children - The San Diego Children's Hospital Approach"

Visiting Professor – Kernan Children's Hospital and the University of Maryland Hospitals Baltimore, MD, June 1998

"The Surgical Treatment of Adolescent Idiopathic Scoliosis: A Generation of Change"

"The Management of Residual Hip Dysplasia in Childhood and Adolescence - The San Diego Children's Hospital Approach"

Visiting Professor

First International Course of Pediatric Orthopedic Hip Surgery

Galgrist Clinic – University of Zurich

Zurich, Switzerland, October 26-27, 1998

"Human Hip Dysplasia: Introductory Lecture"

"Indications; and Techniques for Acetabuloplasties"

"Indications and Technical Details"

"Dysplasia and Developmental Dislocation of the Hip – Technique of Open Reduction"

"The Hip in Cerebral Palsy – An Introduction to the Problem

"Perthes Disease"

"Evolution of Current Containment Strategies"

Visiting Professor – Cincinnati Children's Hospital

Pediatric Hip Symposium

Cincinnati, OH, April 1999

"Residual Hip Dysplasia in childhood – Early vs. Late Treatment"

"Legg Perthes Disease: Current Concepts"

"Human Hip Dysplasia – The Current Status"

2000

Eugene Rogala Visiting Professor in Pediatric Orthopedic

Shriners Hospital for Children - Canada, Montreal Children's Hospital

Department of Pediatric Orthopedic Surgery

Montreal (Quebec) Canada, November 16-17, 2000

"Legg Perthes Disease – Evolution to Triple Innominate Osteotomy"

"Developmental Dysplasia of the Hip, Treatment in the Older Child"

"Surgical Treatment of Idiopathic Scoliosis – Evolution to Current Methods"

"Managing Common Angular and Rotary Abnormalities of Lower Extremities"



The academic office provides a cheerful greeting to our many visitors.

Akbarnia

Akbarnia, B.A.: Spinal Instrumentation Without Fusion For The

Treatment Of Progressive Early Onset Scoliosis. Seminar On Anterior And Pediatric Deformity Solutions, New York, New York, September 20, 1998.

Akbarnia, B.A.: Principles Of Spinal Instrumentation. 7th Japanese Spinal Instrumentation Society Annual Meeting (Presidential Guest), Sapporo, Japan, October 10, 1998.

Akbarnia, B.A.: New Trends In Surgical Treatment Of Thoracolumlar Spine Fractures. Symposium In Recent Advances In Surgical Trauma. King Fahd Military Medical Complex, Dhahran, Kingdom Of Saudi Arabia, October 21, 1998.

Akbarnia, B.A.: Surgical Treatment Of Progressive Early Onset Scoliosis. Seminar On Anterior And Pediatric Deformity Solutions, San Francisco, California, November 1, 1998.

Akbarnia, B.A.: Instrumentation Without Fusion For The Treatment Of Early Onset Scoliosis. Isola Study Group, San Diego, California, November 20, 1998.

Akbarnia, B.A.: Interbody Fusion, Principles And Technique. Isola Study Group, San Diego California, November 21, 1998.

Akbarnia, B.A.: Early Onset Scoliosis: Options Today. Big Time Spine At Lax, Los Angeles, California, January 9, 1999.

Akbarnia, B.A.: Treatment Of Structural Kyphosis. Big Time Spine At Lax, Los Angeles, California, January 9, 1999.

Akbarnia, B.A.: Femoral Ring Allografs: Comparison To Manufactured Cages. Big Time Spine At Lax, Los Angeles, California, January 9, 1999.

Akbarnia, B.A.: Pediatric Isola/Isola System. Ski With The Spine Center At Whistler, British Columbia, Canada, January 17, 1999.

Akbarnia, B.A.: Idiopathic Scoliosis: Literature Review And Surgical Options. Ski With The Spine Center Symposium At Whistler, British Columbia, Canada, January 17, 1999.

Akbarnia, B.A.: The Role Of Decompression In Spinal Fractures. International Spine Symposium, Nasser Spine Institute (Via Link), Cairo, Egypt, January 26,1999.

Akbarnia, B.A.: Back Pain In Children And Adolescents. Instructional Course Lecture, American Academy Of Orthopaedic Surgeons, Anaheim California, February 4, 1999.

Akbarnia, B.A.: Infantile, Juvenile And Adolescent Idiopathic Scoliosis. Depuy Acromed International Meeting, Cleveland, Ohio, February 9, 1999.

Akbarnia, B.A.: The Role Of Decompression In Spinal Trauma. Depuy Acromed

International Meeting, Cleveland, Ohio, February 9, 1999.

Akbarnia, B.A.: Surgical Correction Of Early Onset Scoliosis. San Diego Spinal Conference, San Diego, California, February 13, 1999.

Akbarnia, B.A.: Treatment Of Scoliosis In Adults. San Diego Spinal Conference, San Diego, California, February 13, 1999.

Akbarnia, B.A.: Instrumentation With Limited Fusion For Progressive Early Onset Scoliosis, 6th European Isola Meeting, Stockholm, Sweden, February 26-27, 1999.

Akbarnia, B.A.: Surgical Treatment Of Early Onset Scoliosis. Ski With Big Time Spine, Snowbird, Utah, March 6, 1999.

Akbarnia, B.A.: Role Of Decompression In Spinal Fractures. Ski With Big Time Spine, Snowbird, Utah, March 6, 1999.

Akbarnia, B.A.: Benign Tumors Of The Spine. Ski With Big Time Spine, Snowbird, Utah, March 6, 1999.

Akbarnia, B.A.:Treatment Of Early Onset Scoliosis. Al-Jazerah Hospital, Abu Dhabi, United Arab Emirates, June 2, 1999.

Akbarnia, B.A.: Combined Anterior And Posterior Surgery For Lumbar Spine. 5th International Congress On Spine Surgery, Istanbul, Turkey, June 23, 1999.

Akbarnia, B.A.: Outcome Analysis In Adolescent Idiopathic Scoliosis Surgery. Istanbul, Turkey, June 24, 1999. Akbarnia, B.A.: Isola Instrumentation. 5th International Congress On Spine Surgery, Istanbul, Turkey, June 24, 1999.

Akbarnia, B.A.: Pediatric Applications Of Isola Instrumentation, Isola Instrumentation, Principles And Practice. University Of Kansas, Kansas City, Kansas, August 21,1999.

Akbarnia, B.A.: Role Of Decompression In Spinal Trauma. University Of Kansas, Kansas City, Kansas. August 21, 1999.

Akbarnia, B.A.: Complication Of Interbody Fusion, Complications In Management Of Spinal Disorders: How To Avoid And How To Improve The Outcome. Scoliosis Research Society Cme Course, San Diego, California. September 22, 1999.

Akbarnia, B.A.: Lectures At The 7th International Isola Spinal Instrumentation Workshop. Kansas City, Missouri, October 17-19, 1999:

Myelodysplasia Spine Deformity

Early Onset Scoliosis

Complications Of Interbody Fusion

Pediatric Spine Trauma

Role Of Posterior Decompression In Spinal Trauma

Akbarnia, B.A.: Early-Onset Scoliosis. AOA Traveling Fellowship Visit, Scripps Clinic, La Jolla, California, October 25, 1999.

Akbarnia, B.A.: Progressive Early-Onset Scoliosis. St. Louis University, St. Louis, Missouri, October 27, 1999.

Akbarnia, B.A.: Interbody Fusion Bone Or Cage? St.Louis Orthopaedic Society Meeting, St. Louis, Missouri, October 27, 1999.

Akbarnia, B.A.: Lectures At Annual Meeting Of Iranian Orthopaedic Association, Tehran, Iran, November 3-6, 1999:

Back Pain In Children

Pediatric Spine Fractures

Treatment Of Early Onset Scoliosis

Treatment Outcomes Of Idiopathic Scoliosis

Akbarnia B.A.: Lectures At Big Time Spine At Ocean Reef. Ocean Reef, Florida, November 17-20, 1999:

Treatment Of Early Onset Scoliosis Complications Of Interbody Fusion Treatment Of Adult Scoliosis

Akbarnia, B.A.: Instrumentation With Limited Fusion (Update). 10th Isola Study Group. San Francisco, California, January 21, 2000.

Akbarnia, B.A.: Early Onset Scoliosis. Big Time Spine. Keystone, Colorado, January 31, 2000.

Early Onset Scoliosis

Update On Allograft Interbody Fusion

Spinal Deformity In Myelodysplasia

Akbarnia, B.A.: Lumbar Interbody Fusion: Bone Versus Cage. University Of Missouri, Columbia, Missouri, February 21, 2000.

Akbarnia, B.A.: 7th European Isola Meeting, Antwerp, Belgium, February 25-26, 2000. Complications Of Lumbar Interbody Arthrodesis With Implants Kyphosis In Myelodysplasia

Akbarnia, B.A.: The Spine Surgeon's Perspective, Guest Lecturer, 11th Annual Meeting Of The American Society Of Neurophysiologic Monitoring, San Diego, California, May 5, 2000.

Akbarnia, B.A.: Lectures At Big Time Spine, Geneva Switzerland, May 18-19, 2000. Paediatric Fractures
Instrumentation Without Fusion In The Young
Approaches To Myelodysplasia
Interbody Fusion... Bone Or Cage?

Akbarnia, B.A.: Lectures At Big Time Spine, San Francisco, California, June 10, 2000. Scoliosis Surgery In The Young Lumbar Interbody Fusion With Allograft Posterolateral Decompression For Spinal Fractures

Akbarnia, B.A.: Lectures At The 7th International Meeting On Advanced Spine Techniques (Imast), Barcelona, Spain, July 6-8, 2000.

Advances In Posterior Instrumentation Strategies For Deformity Correction In Growing Children Surgical Treatment Of Progressive Early-Onset Scoliosis.



Our administrative team keeps us all focused.



Akbarnia, B.A., Marks, D., Perez-Grueso, F., Mccarthy, R., Thompson, A.G., Boachie-Adjei, O., And Raiszadeh, K.: Instrumentation With Limited Fusion For The Treatment Of Progressive Early Onset Scoliosis. 32nd Annual Meeting Of The Scoliosis Research Society, San Diego, September 23-25, 1999.


Walking Velocity and Functional Ambulation Level as Predictors of Rectus Femoris Transfer Outcomes (Michelle Marks, E Quigley, M Wyatt, and H Chambers) Gait and Clinical Movement Analysis Society Rochester, Minnesota April 2000

Wrist Fusion in Cerebral Palsy Pediatric Orthopedic Society of North America Vancouver, British Columbia May 2000

Betz, R.R., Lenke, L.G., Clements, D.H., Lowe, T.G., Newton, P.O.: Anterior Instrumentation for Thoracic Adolescent Idiopathic Scoliosis: Open and Minimally Invasive Techniques. 67th Annual Meeting of the American Academy of Orthopedic Surgeons, Orlando, FL, March 15, 2000.

Newton, P.O., Hahn, G.W., Wenger, D.W.: The Utility of Curved Multiplanar Reformatted and 3-Dimensional Computed Tomographyin the Evaluation of Pediatric Congenital Spinal Abnormalities. Annual Meeting of the Pediatric Orthopedic Society of North America, Vancouver, BC, May 1-4, 2000.

Newton, P.O., Wenger, D.R.: The Use Of "Reduction Screws" In Open And Thoracoscopic Correction Of Scoliosis. 35th Annual Meeting of the Scoliosis Research Society, Cairns, Australia, October 18-21, 2000.



The UCSD resident research rotation year now includes our Biomechanics Laboratory as a widely sought after position.

Newton, P.O., Hahn, G.V., Wenger, D.R.: The Utility Of Curved Multiplanar Reformatted And 3-Dimensional Computed Tomography In The Evaluation Of Pediatric Congenital Spinal Abnormalities. 35th Annual Meeting of the Scoliosis Research Society, Cairns, Australia, October 18-21, 2000.

Newton, P.O., Mahar, A. T., Lee, S.S., Farnsworth, C.L.: Asymmetrical Flexible Tethering Of Spinal Growth in an Immature Bovine Model. 35th Annual Meeting of the Scoliosis Research Society, Cairns, Australia, October 18-21, 2000.

Betz, R.R., Lenke, L.G., Lowe, T.G., Harms, J.,

Clements, D.H., Newton, P.O., Haher, T., Merola, A., Wenger, D.W.: Proximal Screw Pull-out During Anterior Instrumentation for Thoracic Scoliosis: Preventive Techniques. 35th Annual Meeting of the Scoliosis Research Society, Cairns, Australia, October 18-21, 2000.

Betz, R.R., Lenke, L.G., Clements, D.H., Newton, P.O.: Thoracoscopic versus Open Thoracotomy Correction by Anterior Instrumentation for the Treatment of Thoracic Adolescent Idiopathic Scoliosis. 35th Annual Meeting of the Scoliosis Research Society, Cairns, Australia, October 18-21, 2000.

Lenke, L.G., Betz, R.R., Clements, D.H., Newton, P.O., Merola, A., Lowe, T.G., Wenger, D., Crawford, A.: Interobserver and Intraobserver Reliability of Choosing the Stable Vertebra: Comparing the Traditional versus a New Method. 35th Annual Meeting of the Scoliosis Research Society, Cairns, Australia, October 18-21, 2000.

Marks, M., Smith, T., Newton, P.O.: Comparison of Two Outcomes Instruments in the Evaluation of Adolescent Idiopathic Scoliosis. 35th Annual Meeting of the Scoliosis Research Society, Cairns, Australia, October 18-21, 2000.

Sink, E., Newton, P.O., Wenger, D.W., Mubarak, S.J.: Proximal and Distal Sagittal Plane Failures of Luque-Galveston Instrumentation in Neuromuscular Scoliosis. 35th Annual Meeting of the Scoliosis Research Society, Cairns, Australia, October 18-21, 2000.



Our poster exhibits appear at scientific conferences around the world (Above - 2000 Scoliosis Research Society Meeting - Cairns, Australia)









Children's Hospital • 3030 Children's Way Suite 410 • San Diego, Ca • 92123 • (858) 966-6789